

Color imageCLASS LBPb22(dw

Color imageCLASS LBP622Cdw

Color | Compact | Printer

Print up to 22 ppm

Print up to 8-1/2" x 14"

250-sheet maximum paper capacity

One-year limited warranty standard

The Canon Color imageCLASS LBP622Cdw offers feature-rich capabilities in a high-quality, reliable printer that's ideal for almost any office environment. The 5-line, black-and-white LCD panel allows you to navigate through the menu seamlessly and customize the settings to access the features you use most.



WORKFLOW EFFICIENCY

- Supports various mobile printing solutions.¹
- Out-of-the-box, standard two-sided printing helps to reduce paper consumption.
- Designed for small print jobs with firstprint time as fast as 10.3 seconds.



054 H

USER EXPERIENCE

- High-capacity, all-in-one cartridge helps reduce overall supply costs.
- Canon's signature reliability and engine technologies help keep productivity high and minimize the impact on support resources.
- Create Wi-Fi® Direct hotspot from the printer to establish direct connection to mobile device(s) without the need for an external router.

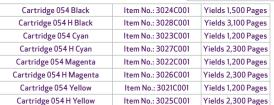


SUSTAINABILITY

- A combination of fusing technologies and low-melting-point toner minimizes power requirements and helps achieve low-energy consumption.
- Encourage environmentally conscious work practices by enabling settings that can help save paper and energy.
- ENERGY STAR® certified and currently rated EPEAT® Silver.²

GENUINE® CONSUMABLES

Always look for the Canon anticounterfeiting hologram on your Canon GENUINE product packaging.



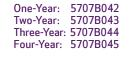
Use of Canon GENUINE toner cartridges helps provide longer equipment life, high yields, reliable performance, high-quality output, and minimal jamming or issues.

EXTENDED SERVICE PLANS AVAILABLE FOR PURCHASE

Canon eCarePAK (Exchange/Carry-In)
Canon Extended Service Plans offer
coverage beyond the standard one-year
warranty³ up to four years. Canon's
service and support network is

100% U.S.-based.







SPECIFICATIONS

Main Unit

Core Functions

Standard: Print

Item Code

3104C005

Processor

Canon Custom Processor

Control Panel

5-line LCD

Memory

1 GB

Standard Interface Connection

USB 2.0 x2 (Host), USB 2.0 x1 (Device) High-Speed, 10/100/1000Base-T Ethernet (Network), Wi-Fi 802.11b/g/n, Wi-Fi® Direct Connection

Paper Capacity (Letter, 20 lb. Bond)

Standard: 250 Sheets

Paper Sources (Letter, 20 lb. Bond)

250-sheet Paper Cassette, Standard: 1-sheet Stack Bypass

Paper Output Capacity (Letter, 20 lb. Bond)

Standard: 75 Sheets Supported Media Types

Thin, Plain, Recycled, Color, Thick, Coated, Cassettes:

Label, Letter, Envelope (10 Envelopes) Manual Feed Thin, Plain, Recycled, Color, Thick, Coated, Slot: Label, Letter, Envelope (1 Envelope)

Supported Media Sizes

Cassettes: Letter, Legal, Statement, Executive,

Envelope: COM10, Monarch, C5, DL, Custom (Min. 3" x 5" to Max. 8.5" x 14") Letter, Legal, Statement, Executive

Manual Feed Envelope: COM10, Monarch, C5, DL Slot: Custom (Min. 3" x 5" to Max. 8.5" x 14")

Supported Media Weights

Cassettes: 16 lb. Bond to 53 lb. Bond (60 to 200 g/m²) Manual Feed

16 lb. Bond to 53 lb. Bond (60 to 200 g/m²) Slot: Warm-up Time

From Power On: 13 Seconds or Less 6.1 Seconds or Less

From Sleep Mode:

Dimensions (W x D x H)

17.2" x 16.7" x 11.5" Standard (Desktop): (437 mm x 425 mm x 292 mm) 21.8" x 22.2" x 15" Box:

(553 mm x 564 mm x 381 mm)

Installation Space (W x D x H)

17.0" x 40.0" x 11.3" Standard (430 mm x 1011 mm x 287 mm) (Desktop):

Weight²

Unit: Approx. 35.2 lb. (16.0 kg) Boxed Weight: Approx. 41.8 lb. (19.0 kg)

Supported OS

Windows 7/Windows 8.1/Windows 10/Windows Server 2008/Windows Server 2008 R2/Windows Server 2012/ Windows Server 2012 R2/Windows Server 2016/ Mac OS X v10.9.5 (or later)

What Comes In The Box

LBP622Cdw Product, Cartridge 054 CMY Starter: 680 Yield/Black Starter: 910 Yield, Power Cord, Starter Guide, User Software DVD-ROM, Warranty Card

Print Specifications

Printing Method

Laser Beam Printing

Print Speed⁴

Up to 22 ppm (Letter); Up to 17.9 ppm (Legal)

First-Print-Out Time Approx. 10.3 Seconds

Recommended Monthly Page Volume

150 - 2,500 Pages

Print Resolution (dpi)

600 x 600

Standard Page Description Languages

Double-Sided Printing

Automatic (Standard)

Direct Print

Available from USB Memory (JPEG, TIFF, PDF)

Printing from Mobile and Cloud-based Services¹

Apple® AirPrint,® Canon PRINT Business,

Mopria™ Print Service

Security Specifications

Authentication

Standard: Department ID Authentication

Network

Standard: IP/MAC Address Filtering, IPSEC, TLS

Encrypted Communication, SNMP V3.0, IEEE 802.1X(Wired Only), IPv6, SMTP Authentication, POP Authentication, POP Authentication before SMTP

Document

Standard: Secure Print Wi-Fi Authentication Methods

Wi-Fi

Infrastructure WEP 64/128 bit, WPA-PSK (TKIP/AES),

Mode: WPA2-PSK (AES)

Wi-Fi Access

WPA2-PSK (AES) Point:

Environmental Specifications

Operating Environment

Temperature: 50 to 86° F

20 to 80% RH (no condensation) Humidity:

Power Requirements AC 120-127 V:6.5 A, 60 Hz

Power Consumption

Approx. 900 W Maximum: Approx. 7.9 W Approx. 0.7 W Standby: Sleep Mode:

Typical Electricity Consumption (TEC) Rating: 0.21 kWh

Standards

ENERGY STAR® Qualified, Rated EPEAT Silver2





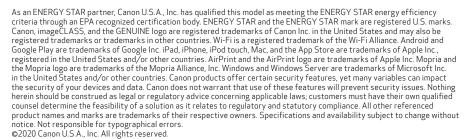














Canon



¹ Canon PRINT Business is a free app available on the App Store* and Google Play™ Store. For more information, including compatibility, please visit https://www.usa.canon.com/mobile-app. Please see the respective websites for Apple AirPrint and Mopria Print Service for compatibility and additional information.

² For current EPEAT rating (Gold/Silver/Bronze), please visit www.epeat.net.

³ Warranty program is subject to certain conditions and restrictions. See warranty card for details.

⁴ Print speed is based on internal testing. Print speed may vary, depending on the number of copies selected as well as the settings for size, type, and orientation of paper.